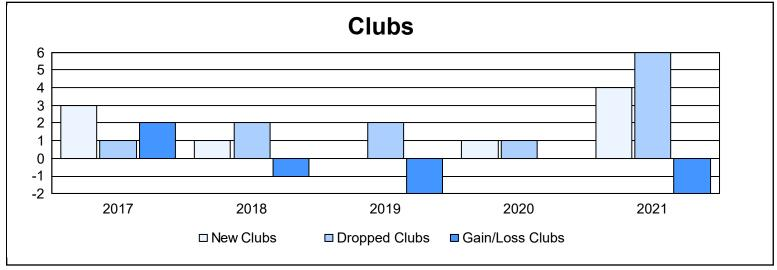
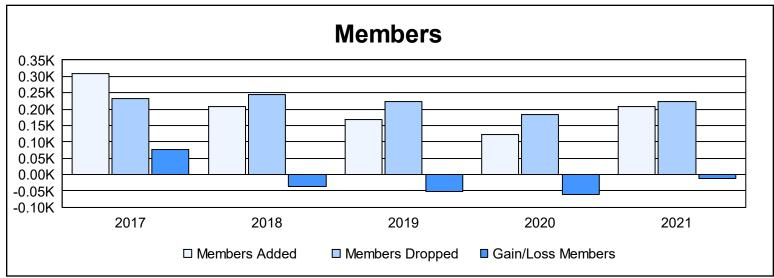
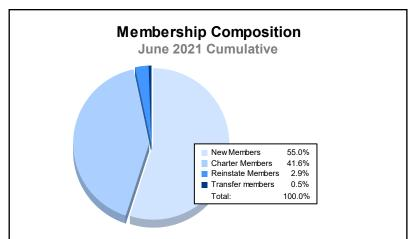
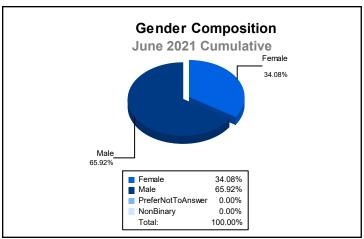
District 2 T1 As of June 2021 Cumulative

| Year | New Clubs | Dropped Clubs | Gain/ Loss Clubs | New Members | Charter Members | Reinstate Members | Transfer Members | Total Member Added | Total Members Dropped | Gain/ Loss Members |
|-----------|--------------|------------------|------------------------|----------------|--------------------|----------------------|---------------------|--------------------------|-----------------------------|--------------------------|
| 2016-2017 | 3 | 1 | 2 | 186 | 82 | 37 | 3 | 308 | 232 | 76 |
| 2017-2018 | 1 | 2 | -1 | 175 | 21 | 5 | 7 | 208 | 245 | -37 |
| 2018-2019 | 0 | 2 | -2 | 129 | 5 | 30 | 5 | 169 | 222 | -53 |
| 2019-2020 | 1 | 1 | 0 | 65 | 53 | 1 | 2 | 121 | 182 | -61 |
| 2020-2021 | 4 | 6 | -2 | 115 | 87 | 6 | 1 | 209 | 222 | -13 |
| Average | 2 | 2 | -1 | 134 | 50 | 16 | 4 | 203 | 221 | -18 |









MBR0065 Page 2 of 2 12/6/2021 2:40:02AM